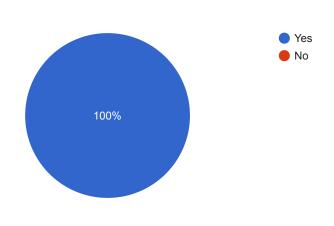
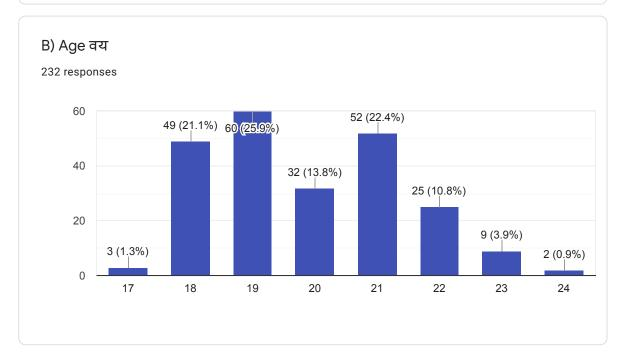
Student Satisfaction Survey (2019-20)

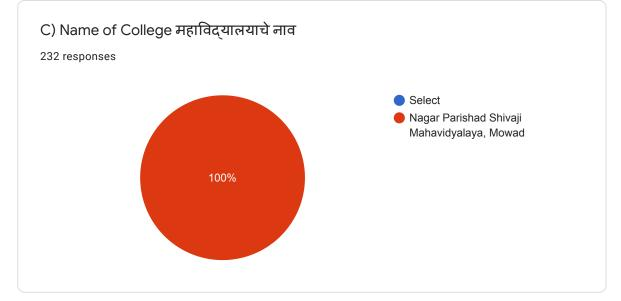
232 responses

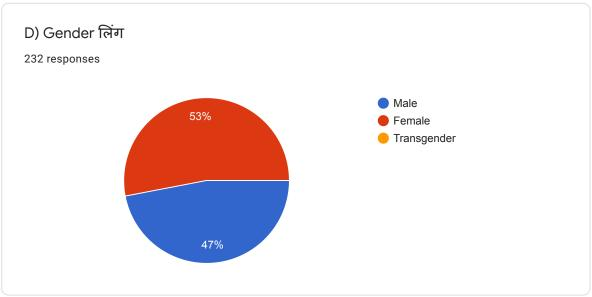
Publish analytics

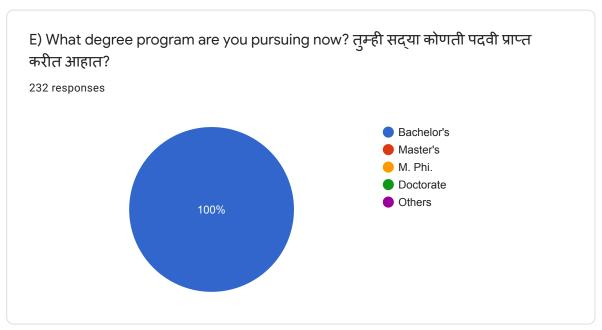
A) Please confirm this is the first and only time you answer this survey. कृपया आपण याची खात्री करा की आपण हे सर्वेक्षण सर्वप्रथम आणि एकदाच करीत आहात. ²³² responses



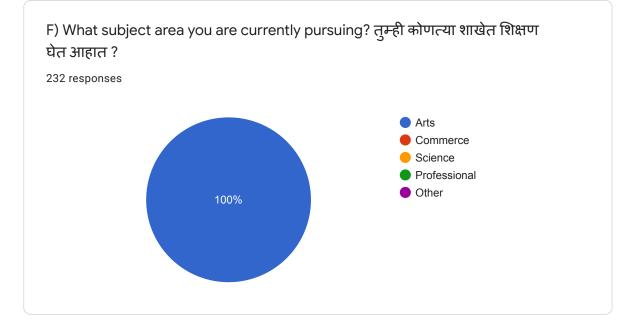






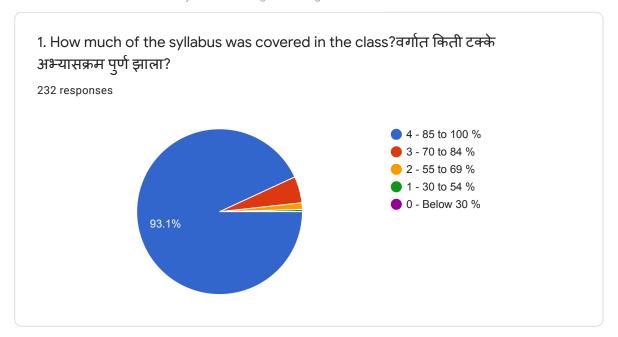


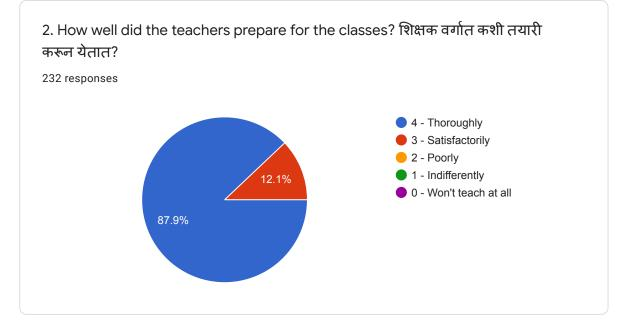


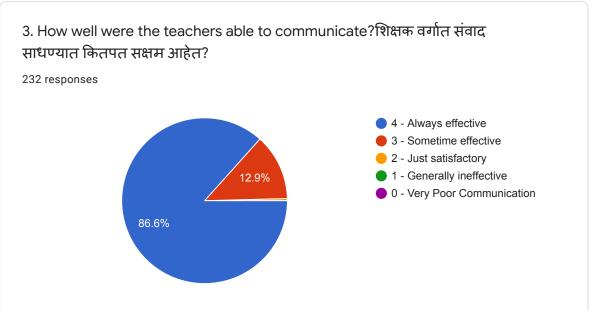


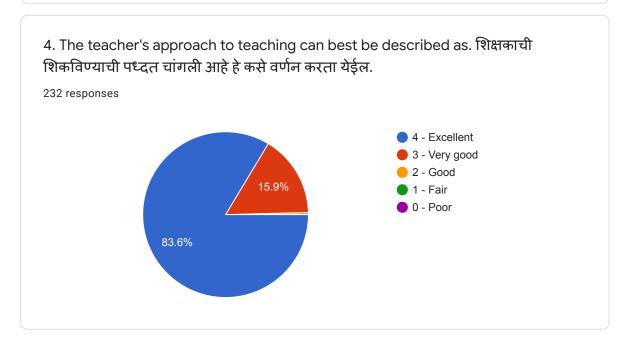
Instruction to fill the questionnaire: • All questions should be compulsory attempted. • Each question has five responses, choose the most appropriate one. • The responses to the qualitative question no. 21 is student's opportunity to give suggestions or improvements; she/he can also mention weaknesses of the institution here. (Kindly restrict your responses to teaching learning process only).

Student Satisfaction Survey on Teaching Learning Process

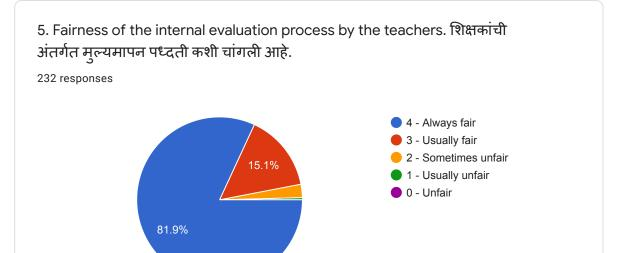


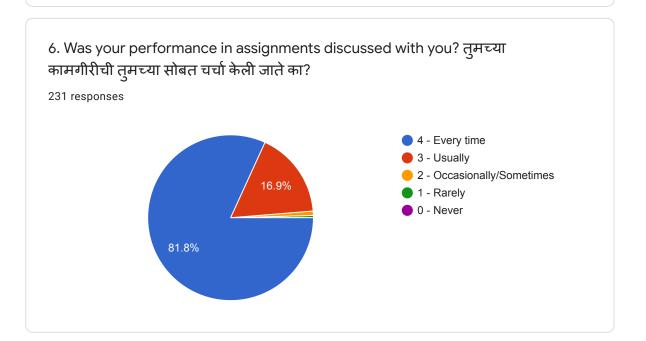


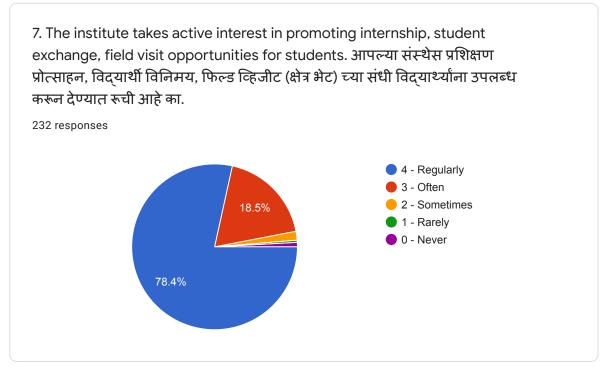








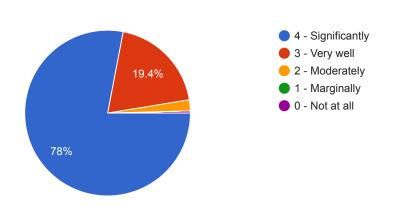


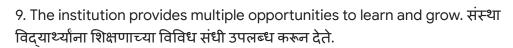




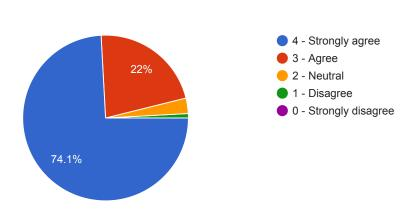
8. The teaching and mentoring process in your institution facilitates you in cognitive, social and emotional growth. आपल्या संस्थेत शिकविण्याची आणि मार्गदर्शन देण्याची प्रक्रिया आपल्याला संज्ञानात्मक, सामाजिक आणि भावनिक वाढीस सुविधा देतात

232 responses



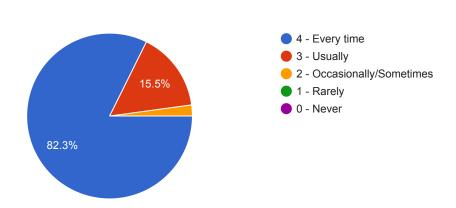


232 responses

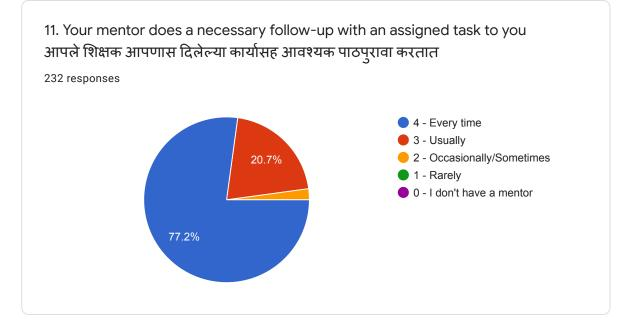


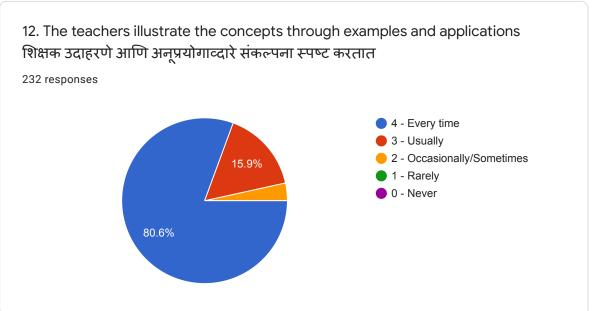
10. Teachers inform you about your expected competencies, course outcomes and programme outcomes. शिक्षक आपल्याला अपेक्षित असलेले, अभ्यासक्रम निकाल, प्रोग्राम निकाल याविषयी माहिती देतात

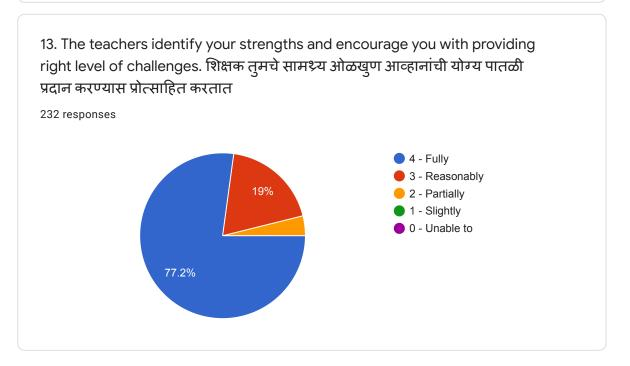
232 responses



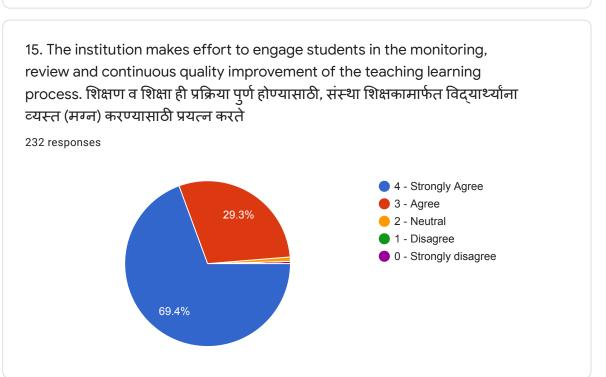






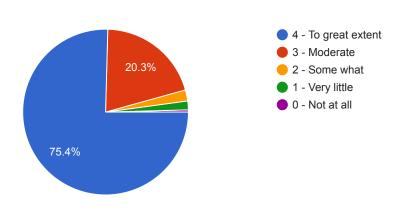


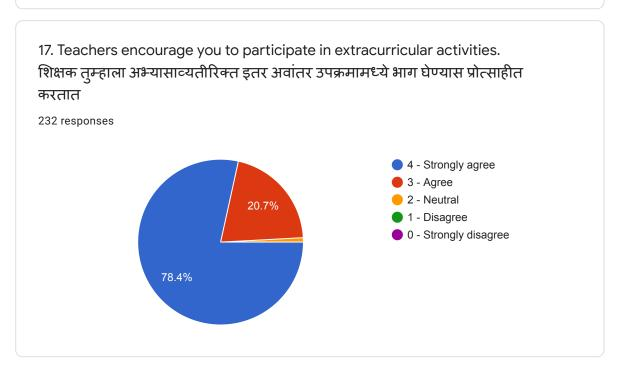




16. The institute/ teachers use student centric methods, such as experiential learning, participative learning and problem solving methodologies for enhancing learning experiences. स्ंस्था / शिक्षक हे विद्यार्थी केंद्रित पध्दतीचा जसे प्रायोगिक शिक्षण सहभाग शिक्षण व समस्या सोडवणूक पध्दतीचा विद्यार्थांच्या शैक्षणिक अनुभव वाढविण्यासाठी प्रयत्न करते

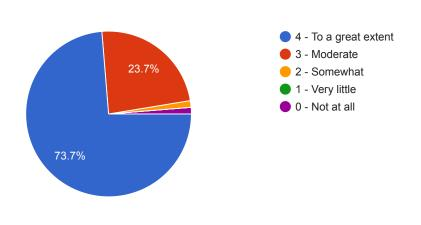
232 responses





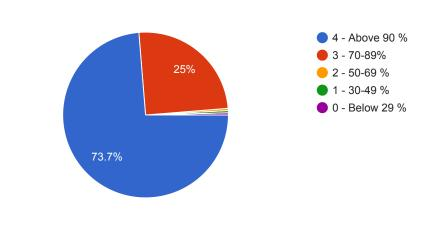
18. . Efforts are made by the institute/ teachers to inculcate soft skills, life skills and employability skills to make you ready for the world of work. संस्था/शिक्षक तुम्हाला रोजगार प्राप्तीसाठी व्यवहार कुशलता ,जीवन कौशल्य व रोजगार योग्यता कौशल्ये समजण्यासाठी कसे प्रयत्न करतात

232 responses



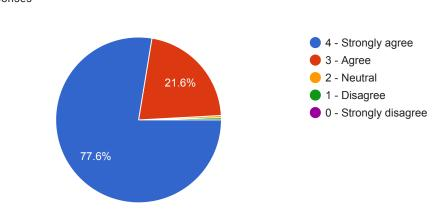
19. What percentage of teachers use ICT tools such as LCD projector, Multimedia, etc. while teaching. किती टक्के शिक्षक शिकवताना L.C.D. प्रोजेक्टर, Multi-media मिडिया यांचा वापर करतात

232 responses



20. The overall quality of teaching-learning process in your institute is very good आपल्या संस्थेमध्ये अध्यापन - अध्ययन पध्दती चांगली आहे

232 responses





21. Give three observation / suggestions to improve the overall teaching — learning experience in your institution. आपल्या संस्थेमध्ये अध्यापन - अध्ययन पध्दती च्या अनुभवाविषयी आपले तीन विचार नमूद करा ²³² responses	
Good	<u> </u>
Good	
Very good	
Teaching good Teacher good	
Very nice	
Very nice	
Nice	
Very good	
Teaching good	•

This content is neither created nor endorsed by Google. <u>Report Abuse</u> - <u>Terms of Service</u> - <u>Privacy Policy</u>

Google Forms



Feed Back Analysis

Every year college executes the exercise of collecting the feedback from the students, on teaching learning process and curriculum. Students asses individual teachers by filling up questionnaire especially designed for the purpose. This valuable feedback helps the teachers to upgrade their techniques of teaching. Secondly, students convey their difficulties, about syllabus, the availability of facilities and even the required essential facilities to their teachers. This facilitates the college to understand the present and the demand of future. Including a detailed analysis of such feedback on each teacher is beyond the scope of this report. The major observation based on the analysis of such feedback are summarized as follows:

1) 1. How much of the syllabus was covered in the class?

- 93.1% of students reported that the 85 to 100% syllabus was completed by the teacher. 6% students reported that the 70 to 84% syllabus was competed.
- 2) 2. How well did the teachers prepare for the classes?
- 87.9% of the students affirmed that the teachers thoroughly prepare for the classes. 12. 1% of the students answered that teachers preparation for the classes was satisfactory.
- 3) 3. How well were the teachers able to communicate?
- 86.6% of students agreed that teachers ability communicate was always effective. 12.9% opted option B. and 5% option C
- 4) 4. The teacher's approach to teaching can best be described as.
- 83.6% students felt that the teachers teaching was excellent 15.9% answered that it was very good and 1% reply was good.
- 5) Fairness of the internal evaluation process by the teachers.
- 811% of the students expressed that teacher's evaluation process was always fair. Only 15.1% students found it sometimes unfair.
- 6) Was your performance in assignments discussed with you?
- 81.8% students answered that our teachers every time discussed our assignments withus. 27% replied it was usually done. 16.9%occassionally.
- 7. The institute takes active interest in promoting internship, student exchange, field visit opportunities for students.
- 78 .4% students answered that this was done regularly 18.5% answer was often and 3% sometimes.

8. The teaching and mentoring process in your institution facilitates you in cognitive, social and emotional growth

78% students answer was Significantly .19.4% students answer was very well. 2% students answer was moderately

- 9. The institution provides multiple opportunities to learn and grow.
- 74.1% students strongly agreed that The institution provides multiple opportunities to learn and grow. 22% opted for option B
- 10. Teachers inform you about your expected competencies, course outcomes and programme outcomes.
- 82. 3% students told that teachers inform us about our expected competencies, course outcomes and programme outcomes. 15.5 students answer was teachers usually inform us about our competencies.
- 11. Your mentor does a necessary follow-up with an assigned task to you
- 77.2% students affirmed that every time teachers did a necessary follow up with an assigned task to us. 20.7% students replied that they did it usually, 2% replied occasionally
- 12. The teachers illustrate the concepts through examples and applications
- 80.6% students answer was every time.15.9% students reply was usually and 3% students they did it occassionly.
- 13. The teachers identify your strengths and encourage you with providing right level of challenges.
- 77.2% students answer was fully, 19% reply was reasonably, 4% partially.
- 14. Teachers are able to identify your weaknesses and help you to overcome them.
- 78% students replied that our teachers identified our weaknesses and help us to overcome them. 17.2% students replied that teachers are able to identify our weaknesses.
- 15. The institution makes effort to engage students in the monitoring, review and continuous quality improvement of the teaching learning process.

- 69.4% students replied that they are strongly agree institution makes effort to engage students in monitoring, review and continuous quality improvement of the teaching learning processes.
 29.3% students replied that they are agree.
- 16. The institute/teachers use student centric methods, such as experiential learning, participative learning and problem solving methodologies for enhancing learning experiences.
- 75.4% students replied that they use to a great extent student centric methods, such as experiential learning, participative learning and problem solving methodologies for enhancing learning experiences. 20.3% they use this method moderately.
- 17. Teachers encourage you to participate in extracurricular activities.
- 78. 4% students replied they are strongly agree that our teachers encourages us to participate in extracurricular activities. 20.7% students reply is that they are agree
- 18. Efforts are made by the institute/teachers to inculcate soft skills, life skills and employ ability skills to make you ready for the world of work.
- 73. 7% students replied that they are strongly agree that the institute and teachers made efforts to to inculcate soft skills, life skills and employability skills to make you ready for the world of work. 23.7% students replied that they are agree.
- 19. What percentage of teachers use ICT tools such as LCD projector, Multimedia, etc. while teaching.
- 73.7% students replied that teachers made use of ICT tools LCD projector, Multimedia while teaching. 19 % students replied that
- 20. The overall quality of teaching-learning process in your institute is very good 77.6 students strongly agree with the overall quality of teaching —learning process in our institution is very good. 21.6% students replied that they are agree.
- 21. Give three observation / suggestions to improve the overall teaching learning experience in your institution.
 - Use of more ICT tools,
 - Experiential learning,
 - Increase reference books in library.
 - Increase the numbers of computers in computer lab

	1			•
Δ	nal	17	C	10
1 A	пш	LV	o	10

Feedback forms from the students have been collected online and analyzed. Report is prepared on the basis of the students reply to the questions.

	Resp	Response			
	4	3	2	1	0
1)How much of the syllabus was covered in the class?					
2)How well did the teachers prepare for the classes?					
3)How well were the teachers able to communicate?					
4)The teacher's approach to teaching can best be described as					
5) Fairness of the internal evaluation process by the teachers.					
6) Was your performance in assignments discussed with you?					
.7) The institute takes active interest in promoting internship, student exchange, field visit opportunities for students.					

8)The teaching and mentoring process in your institution facilitates you in cognitive, social and emotional growth.		
9)The institution provides multiple opportunities to learn and grow		
10)Teachers inform you about your expected competencies, course outcomes and programme outcomes.		
11) Your mentor does a necessary follow-up with an assigned task to you		
12) . The teachers illustrate the concepts through examples and applications		
13) The teachers identify your strengths and encourage you with providing right level of challenges.		
14) Teachers are able to identify your weaknesses and help you to overcome them.		
15) The institution makes effort to engage students in the monitoring, review and continuous quality improvement of the teaching learning		
process.		
16) The institute/teachers use student centric methods, such as		
experiential learning, participative learning and problem solving methodologies for enhancing learning experiences.		
17) Teachers encourage you to participate in extracurricular activities.	+ +	
18) Efforts are made by the institute/teachers to inculcate soft skills, life skills and employability skills to make you ready for the world of work.		
19) What percentage of teachers use ICT tools such as LCD projector, Multimedia, etc. while teaching.		
20) The overall quality of teaching learning process in your institute is very good		
21) Give three observation / suggestions to improve the overall		
teaching – learning experience in your institution.		